

## Power PCB Relay RPII/1

- 1 pole 8/12/16A, 1 form C (CO) or 1 form A (NO) contact
- 4kV/8mm coil-contact
- Pinning 3.5 or 5mm (8/12A) and 5mm (16A)
- RoHS compliant (Directive 2002/95/EC)

Typical applications

Power supplies, domestic appliances, heating control, installation





### **Approvals**

VDE REG.-Nr. C894, UL E214024

Technical data of approved types on request

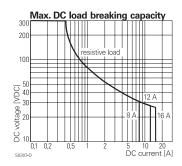
Contact Data	8A	12A	16A				
Contact arrangement	1 form C (CO) or 1 form A (NO)						
Rated voltage		250VAC					
Max. switching voltage		400VAC					
Rated current	8A	12A	16A				
Limiting making current	16A	20A	25A				
Breaking capacity max.	2000VA	3000VA	4000VA				
Contact material	AgNi0.15	AgCdO	AgCdO				
Frequency of operation, with/without	out load	d 600/72000h <sup>-1</sup>					
Operate/release time typ.		8/2ms					
Bounce time typ., form A/form B		2/4ms					

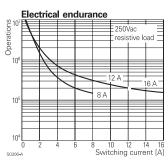
**Contact ratings** 

oontaot ratii	.90		
Type	Contact	Load	Cycles
IEC61810			
RP310	A (NO)	16A, 250VAC resistive, 35°C	100x10 <sup>3</sup>
RP410/418	A (NO)	12A, 250VAC resistive, 35°C	100x10 <sup>3</sup>
RP410/418	C (CO)	10A, 250VAC resistive, 70°C	100x10 <sup>3</sup>
RP411/418	A (NO)	8A, 250VAC resistive, 35°C	100x10 <sup>3</sup>

Mechanical endurance

>30x10<sup>6</sup> operations



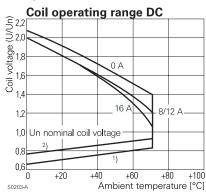


Coil Data	
Coil voltage range	5 to 110VDC
Operative range, IEC 61810	2

Coil vers	sions, DC co	il				
Coil	Rated	Operate	Release	Coil	Rated coil	
code	voltage	voltage	voltage	resistance	power	
	VDC	VDC	VDC	$\Omega \pm 10\%^{1)}$	mW	
005	5	3.5	0.5	54	500	
006	6	4.2	0.6	68	500	
012	12	8.4	1.2	270	500	
024	24	16.8	2.4	1100 <sup>1)</sup>	500	
048	48	33.6	4.8	4400 <sup>1)</sup>	500	
060	60	42.0	6.0	6540 <sup>1)</sup>	500	
110	110	77.0	11.0	23100 <sup>1)</sup>	500	

1) Coil resistance ±15%.

All figures are given for coil without pre-energization, at ambient temperature +20°C. Other coil voltages on request.



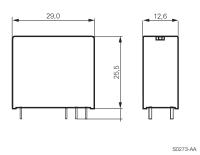
Insulation Data	
Initial dielectric strength	
between open contacts	1000V <sub>rms</sub>
between contact and coil	4000V <sub>rms</sub>
Clearance/creepage	
between contact and coil	≥8/8mm
Material group of insulation parts	IIIa



### Power PCB Relay RPII/1 (Continued)

#### **Other Data** Material compliance: EU RoHS/ELV, China RoHS, REACH, Halogen content refer to the Product Compliance Support Center at www.te.com/customersupport/rohssupportcenter Ambient temperature -40 to +70°C Category of environmental protection RTII - flux proof, RTIII - wash tight IEC 61810 Vibration resistance (functional), form A/form B, 30 to 300Hz 10/2g 100g Shock resistance (destructive) Terminal type PCB-THT Weight 18g Resistance to soldering heat THT, IEC 60068-2-20 flux proof version 270°C/10s wash tight version 260°C/5s

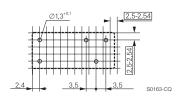
# **Dimensions**Dimensions in mm

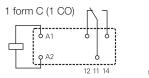


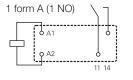
### PCB layout / terminal assignment

8/12A, pinning 3.5 mm

Packaging/unit



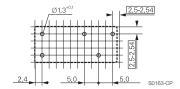


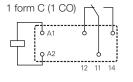


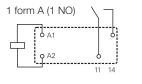
S0163-BH

8/12A, pinning 5 mm

tube/20 pcs., box/500 pcs.

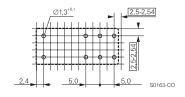


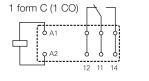


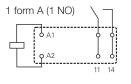


Bottom view on solder pins Dimensions in mm

### 16A, pinning 5 mm







Droduct	code structure		т.	pical product code	RP	3	4	0	024
Flouuci	. code structure		Ty	/picai product code	NF	3	'	U	024
Туре									
RF	Power PCB Relay RPII/1								
Version	•								
3	16A, flux proof	7	16A, wash tight						
4	8/12A, flux proof	8	8/12A, wash tight						
Contact a	arrangement						•		
1	1 form C contact (1 CO)	3	1 form A contact (1 NO)						
Contact r	naterial and pinning								
1	AgNi0.15, 8A, pinning 5mm	0	AgCdO, 12/16A, pinning 5mm						
2	AgNi0.15, 8A, pinning 3.5mm	8	AgCdO, 12A, pinning 3.5mm						
Coil									
Co	oil code: please refer to coil versions table								

S0163-BD

S0163-BF



# Power PCB Relay RPII/1 (Continued)

Product code	Version (	Contact arrangemer	ntContact materia	l Pinning	Coil	Part number
RP310012	16A, flux proof	1 form C (CO) contact	AgCdO	5mm 16A	12VDC	2-1393230-9
RP310024			-		24VDC	3-1393230-2
RP310048					48VDC	3-1393230-3
RP330012		1 form A (NO) contact			12VDC	4-1393230-7
RP330024					24VDC	4-1393230-9
RP330048					48VDC	5-1393230-1
RP410024	12A, flux proof	1 form C (CO) contact		5mm 8/12A	24VDC	8-1393230-2
RP411024	8A, flux proof		AgNi0.15			9-1393230-5
RP412024				3.5mm		1-1393231-2
RP418012	12A, flux proof		AgCdO		12VDC	2-1393231-5
RP418024					24VDC	2-1393231-8
RP438012		1 form A (NO) contact			12VDC	5-1393231-0
RP710012	16A, wash tight	1 form C (CO) contact		5mm 16A		7-1393231-2
RP710024					24VDC	7-1393231-5
RP730012		1 form A (NO) contact			12VDC	8-1393231-2
RP818012	12A, wash tight			3.5mm		1-1393232-7

This list represents the most common types and does not show all variants covered by this datasheet. Other types on request

Datasheets and product data is subject to the terms of the disclaimer and all chapters of

the 'Definitions' section, available at

http://relays.te.com/definitions